## **MDG Status**

# Punjab

This is the 1st PunjabMDG report tracking the progress of Status of MDGs in Punjab Punjab against the 8 Millennium Development Goals At the current rate of progress the province of (MDGs). This report takes stock from a range of development data available from various sources, in their entirety by 2015 since progress shows wide particularly PSLM data for 2007-08 and the provincially discrepancies along rural and urban divides. collated Multiplied Indicator Cluster Survey (MICS) data. The report also provides status of MDGs achieved across all districts of Punjab & highlights regional disparities.

## approximately 56% of **Pakistan's total population** million

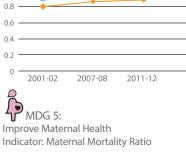
largest economy in Pakista



contributing most to the national GDP contributes about 76% to annual food grain production in the country

Puniab is unlikely to achieve MDGs Out of 25 MDG indicators Punjab has performed better than the national average in 18 indicators.

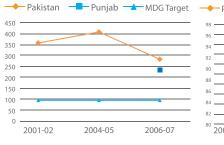
### Status MDG 2: MDG 1: Eradicate Extreme Poverty and Hunger..... Off Track Achieve Universal Primary Education Eradicate Extreme Poverty and Hunger Indicator: Net Primary Enrolment Ratio (%) Ô Indicator: Headcount Poverty Index (percent) Achieve Universal Primary Education ..... - Pakistan 🛛 🗕 – Punjab 📥 MDG Target Off Track 🔶 Pakistan 🛛 🚽 120 40 Promote Gender Equality and Empower Women ... Slow 100 35 <u>`</u> ີຟ Reduce Child Mortality Off Track Į, Improve Maternal Health Off Track 10 + Insucient Combat HIV/AIDS, Malaria and other diseases. 2011-12 2001-02 2007-08 2001-02 2007-08 2011-12 Data Ensure Environmental Sustainability... .Slow MDG 4: MDG 3: **Reduce Child Mortality** Promote Gender Equality& Empower Women Indicator: Proportion of children 12-23 Months Immunized against Measles Indicator: Gender Parity Index for Number of indicators reaching progress at 90% or above towards the target\*\* primary education Pakistan — Punjab — MDG Target 🔶 Pakistan 🛛 🛨 Puniab 📥 MDG Target 8 7 6 5 4 3 2 1



30

25 20

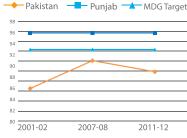
15



2001-02 2007-08 2011-12

MDG 7:

Ensure Environmental Sustainability Indicator: Proportion of Population with Access to Improved Water Source



White color in that grographical area means not a single indicator has reached progress at 90% or above.

Information is extracted from The Pakistan Millennium Development Goals Report (PMDGR) 2013 for Pakistan fifth edition.