UNDP RESOURCES

oluntary contributions to UNDP's regular (core) resources reached \$1.01 billion in 2009 as compared to \$1.1 billion achieved in 2008. While most donor countries maintained their 2009 contributions at the same level as in 2008 and some donors were in a position to increase their contributions, contributions

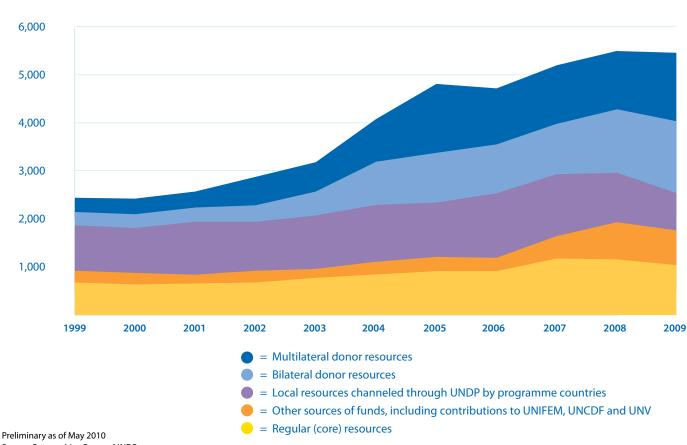
\$1,480,000,00

Amount entrusted to UNDP by multilateral partners and the European Commission in 2009, an almost 20 percent increase over 2008.

> to core resources in 2009 did not reach the 2008 level due to reduced contributions in local currency terms by some donor countries and less favourable exchange rates than

in 2008. Voluntary contributions to UNDP's core resources remain hard to project and the impact of the global economic and financial crisis make projections harder than ever. Mobilizing an adequate, stable and predictable level of core resources remains a top priority for UNDP.

Combined earmarked (non-core) contributions to UNDP in 2009 reached \$3.67 billion, the same high level as in 2008 and in previous years. UNDP continues to be called upon to support governments to obtain, direct and manage different types of funding in accordance with national priorities. Earmarked contributions from bilateral donors, mostly from Organisation for Economic Co-operation and Development/Development Assistance Committee member states, increased slightly from \$1.36 billion in 2008 to \$1.40 billion in 2009. Resources entrusted to UNDP by



CONTRIBUTIONS TO UNDP: 1999-2009 In millions of US dollars

Source: Partnerships Bureau/UNDP

GROSS INCOME RECEIVED IN 2009*

Ranked by top contributors to regular resources In millions of US dollars

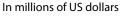
TOP DONORS	RESOURCES	
	Regular	Other
Norway	122.62	126.63
The Netherlands	122.45	132.90
United States	102.78	189.25
United Kingdom	93.41	188.28
Sweden	90.83	118.58
Japan	74.11	231.87
Spain	65.41	125.77
Denmark	54.95	38.93
Switzerland	53.95	17.63
Canada	47.62	71.49
Germany	38.92	63.30
France	31.97	4.71
Belgium	26.63	11.95
Finland	25.20	11.89
Australia	12.75	27.31
Ireland	11.61	2.21
Austria	6.41	2.01
Italy	5.58	20.96
India	4.48	1.60
New Zealand	4.44	5.57
Luxembourg	3.87	7.92
China	3.50	0.87
Republic of Korea	3.00	4.05
Saudi Arabia	2.00	1.00
Portugal	1.80	4.84

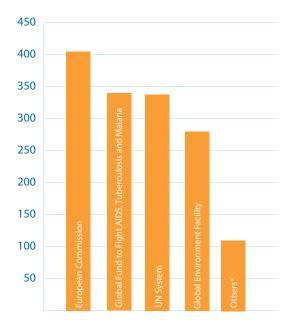
Preliminary as of 7 April 2010

* All donors to regular resources contributing \$1 million or more Source: Partnerships Bureau/UNDP multilateral partners and the European Commission reached \$1.48 billion, which represents an increase of almost 20 percent over the \$1.24 billion achieved in 2008. Between 2008 and 2009, resources channelled through UNDP by programme country governments in support of their own development priorities decreased from \$1.03 billion to \$0.78 billion, clearly reflecting the ongoing portfolio alignment called for in UNDP's Strategic Plan.

Earmarked resources represent an important complement to the regular, non-earmarked resource base of UNDP. However, the ratio of earmarked to non-earmarked regular resources remained imbalanced in 2009. In the continuing uncertainty caused by the global economic and financial crisis, a strong focus on the mobilization of core resources remains imperative to enable UNDP to fulfil its mandate and deliver effective capacity development support for partner countries. Development is a long-term challenge that requires strategic focus as well as tactical flexibility and an ability to respond to both crises and opportunities. This is what UNDP aims to achieve with the help and support of its partners.

SUPPORT FROM NON-BILATERAL PARTNERS Top contributors to "other resources"





Preliminary as of 7 April 2010

* Includes Montreal Protocol, Regional Development Banks, United Nations Fund for International Partnerships, World Bank Group Source: Partnerships Bureau/UNDP

ACRONYMS

CFCs Chlorofluorocarbons

DRC Democratic Republic of the Congo

G8 Group of Eight

GEF Global Environment Facility

IPSAS International Public Sector Accounting Standards

JPOs Junior Professional Officers

LDCs Least developed countries

LEAD Leadership Development Programme

MDGs Millennium Development Goals

MDTF Multi-donor trust funds

PHOTO CREDITS

Map page left to right: Luis Acosta/AFP for UNDP; Faiza Hajji/UNDP; UNDP Sierra Leone; UNDP Georgia; Courtesy of Richard Kendrick & Tanya Ronson; UNDP Maldives; UNDP Laos

Page 1: Frank Mills/UNDP

Page 4: Sophia Paris/UNDP

Page 6: Adam Rogers/UNCDF

Page 10: Hlompho Letsielo/UNDP

Page 12: Ahed Izhiman/UNDP/PAPP

Page 15: Shravan Vidyarthi/UNDP Rwanda

Page 17: Giacomo Pirozzi/UNDP Burkina Faso

Page 21: Dita Alangkara/AP Photo

Page 23: UNDP Sudan

Page 27: UNDP Croatia

MISA Media Institute of Southern Africa

NGO Non-governmental organization

ODA Official development assistance

UNCDF United Nations Capital Development Fund

UNHCR UN High Commissioner for Refugees

UNICEF United Nations Children's Fund

UNIFEM United Nations Development Fund for Women

UNOPS United Nations Office for Project Services

UNV United Nations Volunteers

Page 29: Eskinder Debebe/UNDP

Page 31: Nikolaos Kalkounos/UNDP

Page 33: Vanderlei Almeida/AFP for UNDP

Page 30: UNDP Uzebekistan

Page 34: Eskinder Debebe/UN

Page 38: Mariana Nissen/UNDP

Cover: Left to right; Luis Acosta/AFP for UNDP; Ahed Izhiman/UNDP/PAPP;

Kudreyko Leonid/UNDP Uzbekistan;

Giacomo Pirozzi/UNDP Burkina Faso;

Adam Rogers/UNCDF; UNDP Burkina

Eskinder Debebe/UNDP; Marek Smith/

Adam Rogers/UNCDF; UNDP Cambodia;

Faso; Md.Arifuzzaman/UNDP Bangladesh;

UNDP Timor-Leste; Christopher Herwig/UN

Published by the Office of Communications/ Partnerships Bureau United Nations Development Programme New York

Designer: Pamela Geismar Production by Phoenix Design Aid A/S, Denmark. ISO 14001/ ISO 9000 certified and approved CO₂ neutral company. Printed on environmentally friendly paper (without chlorine) with vegetable-based inks. The printed matter is recyclable.



FSC is an independent, nongovernmental, not for profit organization established to promote the responsible management of the world's forests.